# **USOC** WIRING GUIDE

# NOTICE

The information contained herein has been compiled for use by our distributors and others in the telecommunications field desiring pertinent facts relative to the USOC (Universal Systems Ordering Code) numbers. The descriptions are considered to be basically equivalent to similar descriptions contained within part 68 subpart F of the code of Federal Regulations, and to the best of our knowledge believed to be correct.

The primary purpose of the material covered on the following pages is to give Suttle part numbers which meet USOC requirements, assisting our valued Suttle customers in ordering appropriate products.

There are five basic types of telephone company-provided jacks used for the connection of registered equipment to telecommunications network:

1. THE MINIATURE 6-POSITION JACK (miniature)

The miniature 6-position jacks provide bridged connections to the tip and ring conductors of a telephone line.

2. THE WEATHER-PROOF JACK

The weather-proof jack is used to provide bridged connections to the tip and ring conductors in environments exposed to moisture.

3. THE 50-POSITION MINIATURE RIBBON JACK (miniature ribbon)

The 50-position miniature ribbon is used when registered equipment is connected to several telephone lines.

- 4. THE MINIATURE 8-POSITION JACK (non-keyed) The miniature 8- position series jack provides series connections to the tip and ring conductors.
- 5. THE MINIATURE 8-POSITION KEYED JACK (keyed)

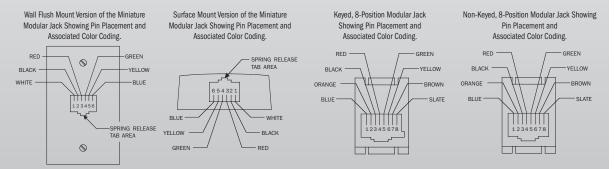
The miniature 8-position keyed jack is for data equipment providing bridged connections to the tip and ring conductors of a telephone line and mode indication leads for use with an exclusion key telephone set if required.

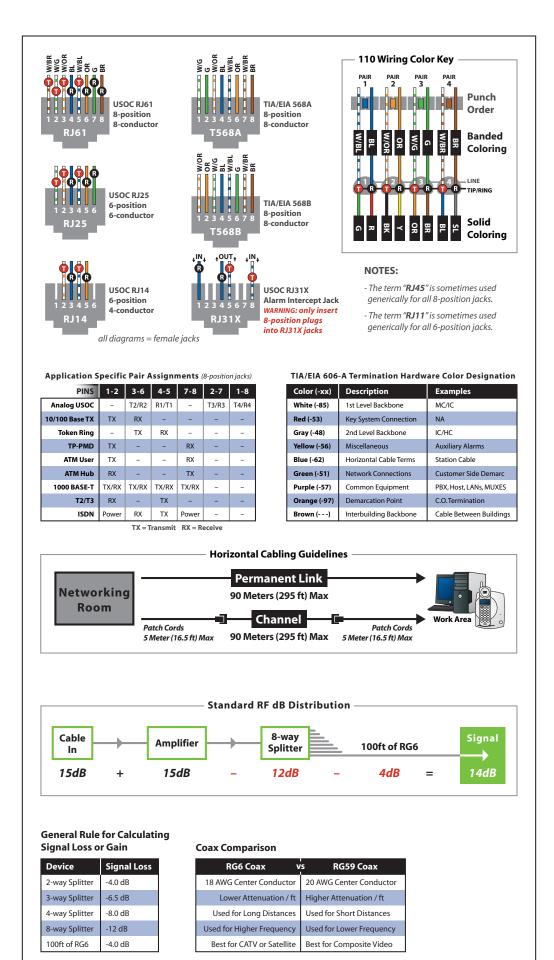
Each type, except for the weather proof and 8-position keyed jacks, may be arranged to provide bridge connections of A and A1 conductors.

#### **USOC NOTES**

RJ (Registered Jack) numbers end with a letter designating wiring or mounting arrangement.

- The Letter "C" in the USOC indicates the jack is baseboard or flush mounted for a desk type unit.
  - "W" indicates the jack is for a wall mounted unit.
  - "M" is for multiple mounting arrangements.
  - "X" is a single series connection.
- RJA1X converts a 4-hole jack to a miniature-bridged jack.
- RJA2X converts a single jack to a duplex jack.
- RJA3X converts a 12-hole jack to a miniature-bridged jack.
- RJ37X is used with registered telephone set equipped with an exclusion key for a data application.

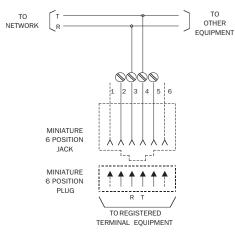




PKT WIRE

1-800-852-8662 www.suttleonline.com

#### **RJ11C and RJ11W**

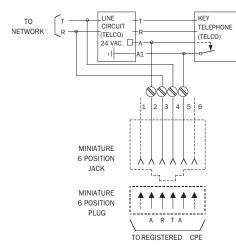


USOC RJ11C: Surface or flush mounted jacks. USOC aRJ11W: Wall mounted equipment. Mechanical Arrangement: Miniature 6-position jack. Typical Usage: Single line non-key telephones and ancillary devices. Electrical Network Connection: Single line bridged tip and ring.

Suttle products which can be used for USOC RJ11C:

| 103A4                 | 2-1001                     | 625B1-4  | 625FE-4 |
|-----------------------|----------------------------|----------|---------|
| 104A4                 | 2-2001                     | 625B1E-4 | 625FS4  |
| 104B4                 | 2-3001                     | 625B2-4  | 625\$4  |
| 105AF4                | 305C                       | 625B3-4  | 625SA4  |
| 106AFD4               | 305D                       | 625B3E-4 | 625T4   |
| 1542AM                | 333AE4                     | 625B3EF4 | 625TD1  |
| 16150-4               | 404M                       | 625B4-4  | 630AB4  |
| 16152L7-4             | 468DV48                    | 625B4E-4 | 630ABC  |
| 16152L7E-4            | 468L44                     | 625B4EF4 | 630ABS  |
| 16152L8-4             | 625A4                      | 625C2-4  | 630AC4  |
| 16152L8E-4            | 625A2-4                    | 625C4    | 630ANS  |
| 19316L7-4             | 625A3-4                    | 625D4    | 635B    |
| 19316L7E-4            | 625B                       | 625F4    | 635D    |
| Suttle Products which | n can be used for USOC RJ1 | 1W:      |         |
| 630ABC4               | 630AD4                     | 630B4    | 632A    |
| 630AC4                | 630AP4                     | 631A     | 633A    |

#### RJ12C and RJ12W



USOC RJ12C: Surface or flush mounted jacks.

USOC RJ12W: Wall mounted equipment.

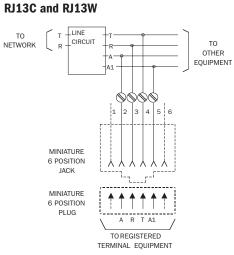
Mechanical Arrangement: Miniature 6-position jack.

Typical Usage: Single line non-keyed telephone sets and ancillary devices connected to a key system where registered terminal equipment is not compatible with electrical characteristics of tip and ring behind line circuit.

Electrical Network Connection: Single line bridged tip and ring ahead of the line circuit of a key system, with A and A1 leads.

Suttle Products which can be used for USOC RJ12C:

| 103A4                 | 2-1001                      | 625B2-4  | 625\$4   |
|-----------------------|-----------------------------|----------|----------|
| 104A4                 | 2-2001                      | 625B2E-4 | 625SA4   |
| 104B4                 | 2-3001                      | 625B3-4  | 625T4    |
| 105AF4                | 305C                        | 625B3EF4 | 625TD1   |
| 106AFD4               | 305D                        | 625B3E-4 | 630AB4   |
| 1542AM                | 333AE4                      | 625B4-4  | 630ABC4  |
| 16150-4               | 404M                        | 625B4E-4 | 630ABS-4 |
| 16152L7-4             | 468L44                      | 625B4EF4 | 630ANS4  |
| 16152L7E-4            | 625A2-4                     | 625C4    | 630AC4   |
| 16152L8-4             | 625A3-4                     | 625D4    | 635B     |
| 16152L8E-4            | 625B                        | 625F4    | 635D     |
| 19316L7-4             | 625B1-4                     | 625FE-4  |          |
| 19316L7E-4            | 625B1E-4                    | 625FS4   |          |
| Suttle Products which | h can be used for USOC RJ11 | 1W:      |          |
| 630A4                 | 630AP4                      | 630B4    | 632A     |



USOC RJ13C: Surface or flush mounted jacks.

USOC RJ13W: Wall mounted equipment.

630ABC4

630AC4

Mechanical Arrangement: Miniature 6-position jack.

Typical Usage: Single line non-key telephone sets and ancillary devices connected to a key system.

630AD4

Electrical Network Connection: Single line bridged tip and ring, A and A1 leads behind the line circuit of a key system.

631A

633A

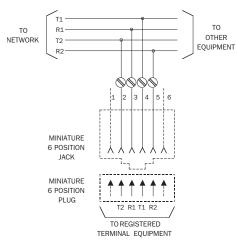
Suttle Products which can be used for USOC RJ13C:

| 103A4      | 2-1001  | 625B1E-4 | 625S4   |
|------------|---------|----------|---------|
| 104A4      | 2-2001  | 625B2-4  | 625SA4  |
| 104B4      | 2-3001  | 625B3-4  | 625T4   |
| 105AF4     | 305C    | 625B3E-4 | 625TD1  |
| 106AFD4    | 305D    | 625B3EF4 | 630AB4  |
| 180ST      | 333AE4  | 625B4-4  | 630ABC4 |
| 1650-4     | 404M    | 625B4E-4 | 630ABS4 |
| 16152L7-4  | 468L44  | 625B4EF4 | 630AC4  |
| 16152LE-4  | 625A4   | 625C4    | 630ANS4 |
| 16152L8-4  | 625A2-4 | 625D4    | 635B    |
| 16152L8E-4 | 625A3-4 | 625F4    | 635D    |
| 19316L7-4  | 625B    | 625FE-4  |         |
| 19316L7E-4 | 625B1-4 | 625FS4   |         |
|            |         |          |         |

Suttle Products which can be used for USOC RJ11W:

| 630A4   | 630AD4 | 630B4 | 632A |
|---------|--------|-------|------|
| 630ABC4 | 630AP4 | 631A  | 633A |
| 620404  |        |       |      |

#### RJ14C and RJ14W



NOTE: The telephone company will wire the lines to the jack in the sequence designated by the customer.

USOC RJ14C: Surface or flush mounted jacks.

USOC RJ14W: Wall mounted equipment.

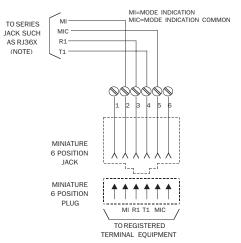
Mechanical Arrangement: Miniature 6-position jack.

Typical Usage: Two line non-key telephone sets and ancillary devices. Two separate telephone lines. Electrical Network Connection: Two line bridged tip and ring.

Suttle Products which can be used for USOC RJ14C:

|            | 5C4<br>5D4   | 630ABS4<br>630AC4  |
|------------|--|--|
|            |  |  |
| 3-4 62     | 5C4  | 630ABS4  |
|            |  |  |
| 2-4 62     | 5B4EF4   | 630ABC4  |
| 4 62       | 5B4E-4   | 630AB4   |
| 14 62      | 5B4-4  | 625TD1   |
| 62         | 5B3EF4   | 625T4  |
| E4 62      | 5B3E-4   | 625SA4   |
| 01 62      | 5B3-4  | 625\$4   |
| 01 62      | 5B2-4  | 625FS4   |
| 01 62      | 5B1E-4   | 625FE-4  |
| 16L7E-4 62 | 5B1-4  | 625F4  |
|            | 01 62<br>01 62<br>01 62<br>01 62<br>64 62<br>1 62<br>14 62<br>2-4 62 | D1 625B1E-4   D1 625B2-4   D1 625B3-4   E4 625B3E-4   I 625B3E-4   I 625B3E-4   I 625B3E-4   I 625B3E-4   I 625B3E-4   I 625B4-4   I 625B4-4 |

RJ16X



NOTE: MI and MIC leads are typically wired to an RJ36X series jack which can be used to conect an exclusion key telephone set ahead of the data equipment.

USOC RJ16X: Surface or flush mounted jacks.

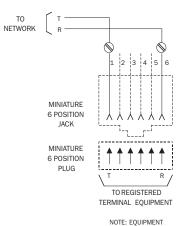
Mechanical Arrangement: Miniature 6-position jack.

Typical Usage: 9dBm (Permissive) data equipment with MI (mode indications) and MIC (mode indication common) leads. Electrical Network Connection: Single line bridged tip and ring with mode indication to a series connection ahead of the bridged connection.

Suttle products which can be used for USOC RJ16X (including RJ36X jack):

| 625MB | 635B | 635D | 635B68 |
|-------|------|------|--------|
|       |      |      |        |

#### RJ17C



MUST COMPLY WITH ARTICLE 517 OF THE NATIONAL ELECTRIC CODE USOC RJ17C: Surface or flush mounted jack.

Mechanical Arrangement: Miniature 6-position jack.

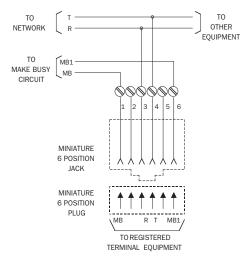
Typical Usage: Special non-key telephone set or certain hospital ancillary equipment in hospital critical care areas. Use is restricted to devices which comply with Article 517 of the1978 National Electrical Codes.

**Electrical Network Connection:** Single line bridged tip and ring leads. Tip and ring appear on pins 1 and 6 rather than 3 and 4. Positions 2, 3, 4 and 5 are not equipped with contacts.

Suttle Products which can be used for USOC RJ17C:

| 102A6  | 630B6        | 630AP6       | 630AD6       |
|--------|--------------|--------------|--------------|
| 468L66 | 697B68H102A6 | 630B6        | 630AP6       |
| 625B2  | 468L66       | 697B68H102A6 | 630B6        |
| 625D6  | 625B2        | 468L66       | 697B68H102A6 |
| 625TD2 | 625D6        | 625B2        | 468L66       |
| 630A6  | 625TD2       | 625D6        | 625B2        |
| 630AD6 | 630A6        | 625TD2       |              |
| 630AP6 | 630AD6       | 630A6        |              |

#### RJ18C



USOC RJ18C: Surface or flush mounted jack.

Mechanical Arrangement: Miniature 6-position jack.

Typical Usage: When the registered equipment provides a contact closure between the MB and MB1 leads,

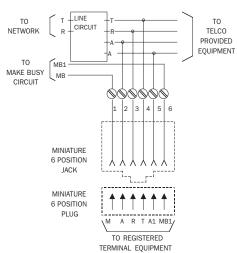
a make-busy indication is transmitted to the network equipment busying out the line from further incoming calls. It is recommended that the busy indication (contact closure) be provided while line is in idle state.

Electrical Network Connection: A bridged connection of single line tip and ring with make busy leads MB/MB1.

Suttle Products which can be used for USOC RJ18C:

| 102A6     | 468L66   | 625D6   | 630AC6       |
|-----------|----------|---------|--------------|
| 103A6     | 625A6    | 625FS6  | 630AD6       |
| 104B6     | 625A2-6  | 62556   | 630ANS6      |
| 16150-6   | 625A3-6  | 625SA6  | 630AP6       |
| 16152L7-6 | 625B3-6  | 625T6   | 630B6        |
| 19316L7-6 | 625B3E-6 | 625TD2  | 635B         |
| 2-1002    | 625B3EF6 | 630A6   | 635D         |
| 2-2003    | 625B4-6  | 630AB6  | 697B68H102A6 |
| 2-3003    | 625B4E-6 | 630ABC6 | 103A6        |
| 333AE6    | 625B4EF6 | 630ABS6 | 104B6        |
|           |          |         |              |

**RJ19C** 



USOC RJ19C: Surface or flush mounted jacks.

Mechanical Arrangement: Miniature 6-position jack.

Typical Usage: When the registered equipment provides a contact closure between the MB and MB1 leads,

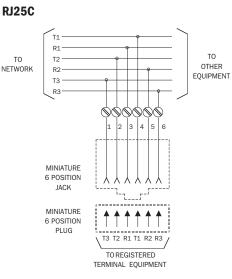
a make-busy indication is transmitted to the network equipment busying out the line from further incoming calls. It is recommended that the busy indication (contact closure) be provided while line is in idle state.

Electrical Network Connection: A bridged connection of single line tip and ring behind a key system line circuit, with A and A1 lead control, and a direct connection for MB/MB1 make-busy leads.

Suttle Products which can be used for USOC RJ19C:

| 102A6     | 468L66   | 625D6   | 630AC6  |
|-----------|----------|---------|---------|
| 103A6     | 625A6    | 625FS6  | 630AD6  |
| 104B6     | 625A2-6  | 62586   | 630ANS6 |
| 16150-6   | 625A3-6  | 625SA6  | 630AP6  |
| 16152L7-6 | 625B3-6  | 625T6   | 630B6   |
| 19316L7-6 | 625B3E-6 | 625TD2  | 635B    |
| 2-1002    | 625B3EF6 | 630A6   | 635D    |
| 2-2003    | 625B4-6  | 630AB6  | 697B68H |
| 2-3003    | 625B4E-6 | 630ABC6 | 102A6   |
| 333AE6    | 625B4EF6 | 630ABS6 | 103A6   |





USOC RJ25C: Surface or flush mounted jack.

Mechanical Arrangement: Miniature 6-position jack.

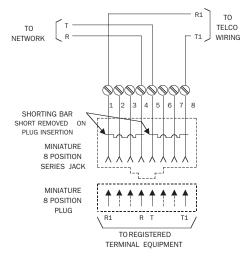
Typical Usage: Three line non-key telephone sets, ancillary devices, including message registration, automantic identification, outward dialing and off-premise station.

Electrical Network Connection: Up to three lines bridged connection.

Suttle Products which can be used for USOC RJ25C:

| 102A6     | 2-3003   | 625B4EF6 | 630ANS6 |
|-----------|----------|----------|---------|
| 103A6     | 333AE6   | 625D6    | 630AP6  |
| 104A6     | 625A6    | 625FS6   | 630ABC6 |
| 104B6     | 625A2-6  | 62556    | 630ABS6 |
| 106AFD6   | 625A3-6  | 625SA6   | 630AC6  |
| 16150-6   | 625B3-6  | 625T6    | 630B6   |
| 16152L7-6 | 625B3E-6 | 625TD2   | 635B    |
| 19316L7-6 | 625B3EF6 | 630A6    | 635D    |
| 2-1002    | 625B4-6  | 630AB6   | 697B68H |
| 2-2003    | 625B4E-6 | 630AD6   | 102A6   |
|           |          |          |         |

#### **RJ31X**



Mechanical Arrangement: Miniature 8-position series on non-keyed jack with shorting bars. Typical Usage: Alarm reporting device.

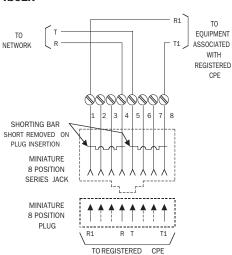
Electrical Network Connection: Series tip and ring ahead of all station equipment. Single line telephone.

Suttle Products which can be used for USOC RJ31X:

| 468A     | 635A | *635B68  | 648C8SB |
|----------|------|----------|---------|
| 625A28SB | 635B | *635B68F | 97D     |
| 625A38SB |      |          |         |

\*Asterisked products are those which include the RJ11C Jack.





Mechanical Arrangement: Miniature 8-position series on non-keyed jack with shorting bars. Typical Usage: Automatic dialer.

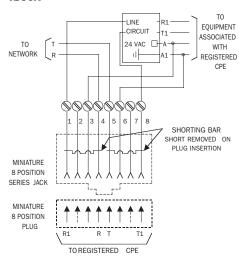
Electrical Network Connection: Series tip and ring at the station. Single line telephone.

Suttle Products which can be used for USOC RJ32X:

| 625A28SB | 635A  | *635B68 | 648A |
|----------|-------|---------|------|
| 625A38SB | 635A8 | 648C8SB | *97D |
| 625A385B | 635A8 | 648C8SB | *97D |

\*Asterisked products are those which include the RJ11C Jack.





Mechanical Arrangement: Miniature 8-position series non-keyed jack with shorting bars.

Typical Usage: Series ancillary devices connected to a key system where registered terminal equipment is not compatible with electrical characteristics of tip and ring behind line circuit.

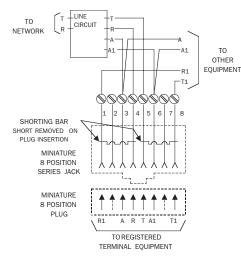
Electrical Network Connection: Series tip and ring ahead of the line circuit of a key system with A and A1 leads.

Suttle Products which can be used for USOC RJ33X:

| 625A28SB | 635A  | *635B68 | *97D |
|----------|-------|---------|------|
| 625A38SB | 635A8 | 648C8SB |      |

\*Asterisked products are those which include the RJ11C Jack.

#### RJ34X

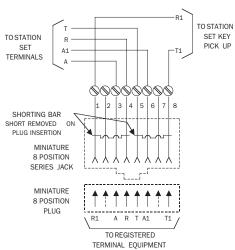


Mechanical Arrangement: Miniature 8-position series non-keyed jack with shorting bars. Typical Usage: A single line set with exclusion or series ancillary device connected to a key system. Electrical Network Connection: Series tip, ring, A and A1 leads behind the line circuit of a key system.

Suttle Products which can be used for USOC RJ34X:

| 625A28SB<br>625A38SB   | 635A<br>635A8 | *635B68 | 648C8-SB |
|--|---------------|---------|----------|
| *Asterisked products are those which include the RJ11C Jack. |               |         |          |

RJ35X



Mechanical Arrangement: Miniature 8-position series on non-keyed jack with shorting bars.

Typical Usage: Series ancillary devices connected to key telephone sets.

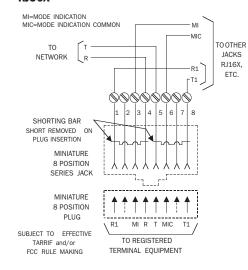
Electrical Network Connection: Series connection to the multiplied tip, ring, A and A1 leads behind the pick-up keys of a key telephone.

Suttle Products which can be used for USOC RJ35X:

| 625A28SB<br>625A38SB | 635A<br>635A8 | *635B68 | 648C8SB |
|----------------------|---------------|---------|---------|
|                      |               |         |         |

\*Asterisked products are those which include the RJ11C Jack.

RJ36X



Mechanical Arrangement: Miniature 8-position series non-keyed jack with shorting bars. Typical Usage: Mode indication (exclusion key) telephone set in series with jack for data equipment. Electrical Network Connection: Series tip and ring with mode indication to station behind series connection.

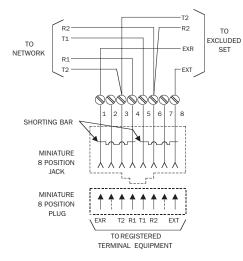
\*97D

Suttle Products which can be used for USOC RJ36X:

| 625A28SB | 635A  | 635B68  |
|----------|-------|---------|
| 625A38SB | 635A8 | 648C8SB |

\*Asterisked products are those which include the RJ11C Jack.

#### **RJ37X**



NOTE: The telephone company will wire the lines to the jack in the sequence designated by the customer. Mechanical Arrangement: Miniature 8-position series non-keyed jack with shorting bars. Typical Usage: Two line telephone with the exclusion on one line.

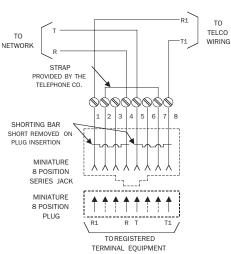
Electrical Network Connection: Two line bridged tip and ring with exclusion on line 1.

Suttle Products which can be used for USOC RJ37X:

| 625A28SB | 635A  | *635B68  | *97D |
|----------|-------|----------|------|
| 625A38SB | 635A8 | 648C8-SB |      |
|          |       |          |      |

\*Asterisked products are those which include the RJ11C Jack.





Mechanical Arrangement: Miniature 8-position series non-keyed jack with shorting bars.

Typical Usage: Registered alarm dialers.

Electrical Network Connection: Series connection to the tip and ring of telephone line identitical to that of JR31X. Strap provides a continuity circuit between 2 and 7, which is used as an indication that the plug of the registered equipment is engaged with the jack. The jack is wired ahead of all station equipment electrically.

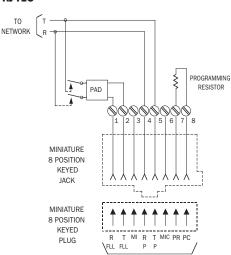
\*97D

Suttle Products which can be used for USOC RJ32X:

| 625A28SB | 635A  | *635B68 |
|----------|-------|---------|
| 625A38SB | 635A8 | 648C8SB |

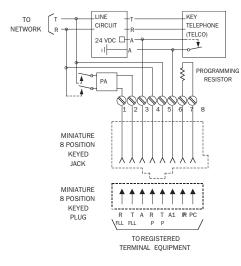
\*Asterisked products are those which include the RJ11C Jack.





Mechanical Arrangement: Single miniature 8-position keyed jack for surface mounting. Typical Usage: Universial jack for fixed loss loop (FLL) or programmed (P) types of data equipment. Electrical Network Connection: Single line bridged tip and ring.

#### **RJ42S**

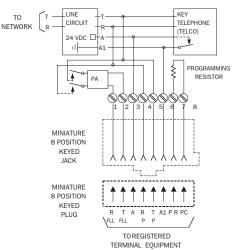


Mechanical Arrangement: Single miniature 8-position keyed jack for surface mounting. Typical Usage: Universial jack for fixed loss loop (FLL) or programmed (P) types of data equipment. Electrical Network Connection: Single line bridged tip and ring.

Suttle Products which can be used for USOC RJ42S:

97AB


### RJ43S



Mechanical Arrangement: Single miniature 8-position keyed jack. Typical Usage: Universial jack for fixed loss loop (FLL) or programmed (P) types of data equipment. Electrical Network Connection: Single line bridged tip and ring.

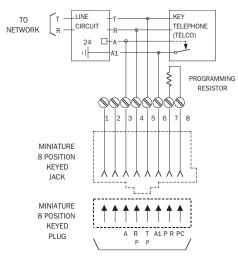
Suttle Products which can be used for USOC RJ43S:

#### 97AB



1-800-852-8662 WWW.SUTTLEONLINE.COM

#### **RJ46S**



Mechanical Arrangement: Single miniature 8-position keyed jack.

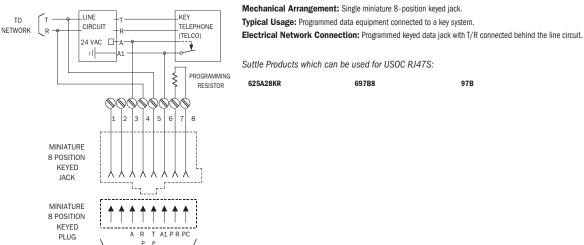
Typical Usage: Programmed data equipment connected to a key system where the registered terminal equipment is not compatible with electrical characteristics of tip and ring ahead of the line circuit.

Electrical Network Connection: Programmed 8-position keyed jack with T/R connected ahead of the line circuit.

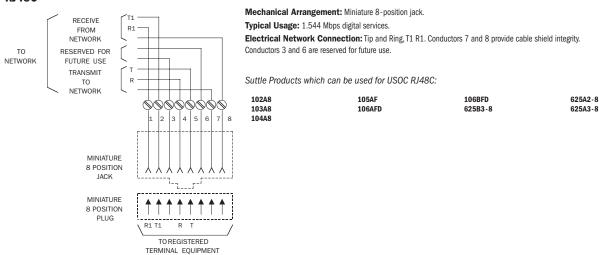
Suttle Products which can be used for USOC RJ46S:

| 103AY8 | 625A28KR | 697B8 | 97B |
|--------|----------|-------|-----|
|        |          |       |     |
|        |          |       |     |

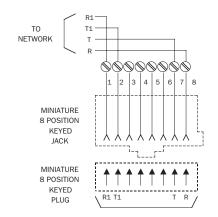
#### **RJ47S**







#### **RJ48S**



Mechanical Arrangement: Miniature 8-position keyed jack. Typical Usage: Local area data channels/subrate digital services. Electrical Network Connection: One or two line Tip and Ring or T&R, T1 R1.

Suttle Products which can be used for USOC RJ48S:

| 104B8  | 625A28-K | 625B3-8 | 697B8LR |
|--------|----------|---------|---------|
| 106BFD | 625A38-K |         |         |
|        |          |         |         |

625FS4

62554

625SA4

625T4

630AB4

630ABC4

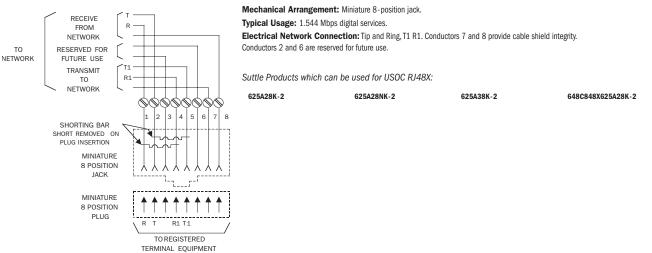
630ABS4

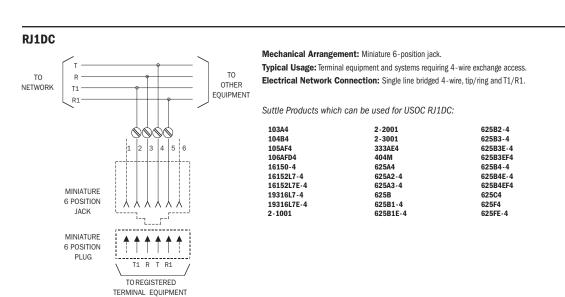
630AC4

635D

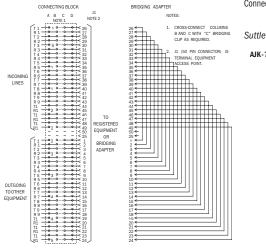
630ANS4

#### RJ48X





#### RJ71C

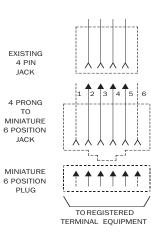


Connecting Block.

Suttle Products which can be used for USOC RJ71C:

AJK-700-66-B1-12B Connecting Blk.

#### RJA1X



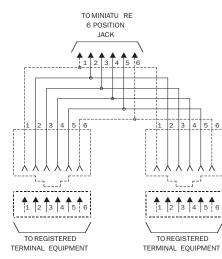
Mechanical Arrangement: Miniature 6-position jack to 4-pin plug adapter. Typical Usage: Single line non-key telephone sets or ancillary devices where a working 4-pin jack exists and the registered terminal equipment is equipped with a miniature 6-position plug. Electrical Network Connection: Single line bridged tip and ring. Adapter.

Suttle Products which can be used for USOC RJA1X:

#### 283M

267A

#### RJA2X



Mechanical Arrangement: Miniature 6-position plug to duplex (2) miniature 6-position jack-adapter. Typical Usage: Single line non-key telephone sets or ancillary device where a working miniature 6-position jack exists. Electrical Network Connection: Single line bridged tip and ring. Adapter.

Suttle Products which can be used for USOC RJA2X:

267E

## USOC INDEX

| USOC                  | DESCRIPTION  | TYPICAL APPLICATION   |
|-----------------------|--|---|
| RJ11W (Wall)<br>RJ11C | Bridged configurations other than data; single line connections; bridged T/R; 6 position jack.   | Single line non-key telephone, ancillary devices,<br>PBXS and key telephone systems.  |
| RJ12W (Wall)<br>RJ12C | Bridged T/R ahead of the line circuit of a key telephone system with A/A1; 6 position jack.  | Single line non-key telephone sets and ancillary devices connected to a key<br>system where registered terminal equipment is not compatible with electrical<br>characteristics of tip and ring behind line circuit. |
| RJ13W (Wall)<br>RJ13C | Bridged T/R behind of the line circuit of a key telephone system with A/A1; 6 position jack.   | Single line non-key telephone sets and ancillary devices connected to a key system.   |
| RJ14W (Wall)<br>RJ14C | Two line bridged T/T; 6 position jack.   | Two line non-key telephone sets and ancillary devices.  |
| RJ15C                 | Bridged T/R; 3 position weatherproof jack.   | Providing telephone service to boats and marinas.   |
| RJ16X                 | Bridged tip and ring with mode Indication to A Series Connection ahead of bridged connector: 6 postion jack.   | 9dBM (Permissine data equipment with MI (mode indication) and MIC (mode indication common) leads.   |
| RJ17C                 | Single line bridged tip and ring leads. Tip and ring appear on pins 1 and 6 rather than 3 and 4. Positions 2,3,4 and 5 are not equipped with contacts, 6 position jack.    | Special non-key telephone set or certain hospital ancillary equipment<br>in hospital critical care areas.   |
| RJ18C                 | A bridged connection of a single line tip and ring with make-busy leads MB/MB1. 6 position jack.   | When the registered equipment provides a contact closure between the<br>MB and MBI leads, a make busy indication is transmitted to the network<br>equipment busying out the line from further incoming calls.       |
| RJ19C                 | Bridged tip and ring behind key telephone Line Circuit plus A, A1 and Make busy Control. 6 position jack.  | When the registered equipment provides a contact closure between the<br>MB and MBI leads, a make busy indication is transmitted to the network<br>equipment busying out the line from further incoming calls.       |
| RJ21X                 | Multiple line; up to 25 bridged T/R; 50 position jack.   | Traffic data recording equipment.   |
| RJ22X                 | Multiline: up to 12 bridged T/R ahead of the line circuit of a key telephone system with A/A1 connections; 50 position jack.   | 2 to 12 ancillary devices connected to a key system at one location<br>where registered terminal equipment is not compatible with electrical<br>characteristics of tip and ring behind the line circuit.            |
| RJ23X                 | Multiline: up to 12 bridged T/R ahead of the line circuit of a key telephone system with A/A1 connections; 50 position jack.   | 2 to 12 ancillary devices connected to a key system at one location.  |
| RJ24X                 | Multiline: up to 5 bridged T/R behind the line circuit of a key telephone system. This arrangement has the same wiring arrangement as a standard 5 line key telephone set. | Ancillary devices connected to a key system such as 5 line conferencing devices.  |
| RJ2MB                 | Multiline bridge tip ending with make busy indication.   | 2 to 12 non-key telephone and ancillary devices connected directly to c.o. lines with make busy requirement.  |
| RJ25C                 | Up to three lines bridged connection 6-position jack.  | Three line non-key telephone sets, ancillary devices,<br>including message registration, automatic identification,<br>outward dialing, and off-premises station.  |
| RJ26X                 | Data: bridged T/R; 50 position ribbon jack, universal.   | Universal jack for fixed loss loop (FLL)<br>or programmed (P) types of data equipment.  |
| RJ27X                 | Bridged T/R; 50 position ribbon jack, programmed.  | Programmed jack for programmed (P) types of data equipment.   |
| RJ31M                 | Multiline: up to 8 position series jacks.  | Multiple series T/R ahead of all station equipment<br>(reference section 68.502 (b) (1). FCC.   |
| RJ31X                 | Series T/R ahead of all staion equipment; 8 position series jack.  | Alarm reporting devices.  |
| RJ32M                 | Multiline: up to 8 position series jacks.  | Multiple series T/R at station<br>(reference section 68.502 (b) (2). FCC.   |
| RJ32X                 | Series T/R at station; 8 position series jack.   | Series ancillary devices such as automatic dialers.<br>Single line sets with exclusion.   |
| RJ32X                 | Series T/R at station; 8 position series jack.   | Series ancillary devices such as automatic dialers.<br>Single line sets with exclusion.   |
| RJ33M                 | Multiline: up to 8 position series jacks.  | Multiple series T/R ahead of the line circuits of a key telephone system, with A/A1(reference section $68.502$ (b) (3). FCC.  |
| RJ33X                 | Series T/R behind the line circuit of a key telephone system with A/A1; 8 position series jack.  | Series ancillary devices connected to a key system where registered terminal<br>equipment is not compatible with electrical characteristics of tip and ring<br>behind line circuit.                                 |
| RJ34M                 | Multiline: up to 8 position series jacks.  | Multiple series T/R behind the line circuits of a key telephone system with A/A1(reference section $68.502$ (b) (4). FCC.   |
| RJ34X                 | Series T/R behind the line circuit of a key telephone system with A/A1; 8 position series jack.  | A single line set with exclusion or series ancillary device connected<br>to a key system. This arrangement is preferred to arrangement shown<br>in subsection (b) (3). FCC.   |
| RJ35M                 | Multiline: up to 8 position series jacks.  | Multiple series T/R behind the line circuits leading to one key telephone station instrument of a key telephone system, with A/A1.  |
| RJ35X                 | Series T/R at key telepone station, line circuit of a key telephone system with A/A1; 8 position series jack.  | Series ancillary devices connected to a key telephone set.  |
| RJ36X                 | Series T/R with mode indication signal; 6 position jack.   | Mode indication (exclusion key) telephone set in series with data jack.<br>Customer shall specify whether a closure or open shall indicate "exclusion"<br>mode.   |

| USOC  | DESCRIPTION  | TYPICAL APPLICATION  |
|-------|--|--|
| RJ37X | Series T/R on first line and bridged T/R on second line;<br>8 position series jack.  | Two line telephones with exclusion on one line.  |
| RJ38X | Series connection identical to RJ31X. Strap provides a continuity circuit between 2 and 7, which is used as an indication that the plug of the equipment is engaged with the jack strap provided by telephone company. | Registered alarm dialers.  |
| RJ41M | Data: multiple bridged T/R; 8 postition keyed data jack, universal.  | Multiple installations of fixed loss loop<br>or programmed types of data equipment.  |
| RJ41S | Data: bridged T/R; 8 position keyed data jack, universal.  | Universal jack for fixed loss loop (FLL)<br>or programmed (P) types of data equipment.   |
| RJ42S | Data: multiple tip and ring. A and A1. Tip and ring ahead of line circuit;<br>8 position keyed data jack.  | Universal jack for FLL or Programmed (P) types of data equipment connected to a key system where the registered terminal equipment is not compatible with electrical charactaristics of tip and ring behind the line circuit.  |
| RJ42M | Data: multiple tip and ring connected ahead of the line circuit.<br>8 position keyed data jack.  | Multiple installations of fixed loss loop or prorammed types of data equipment.  |
| RJ43S | Data: multiple tip and ring A/A1. Tip and ring behind line circuit;<br>8 position keyed data jack.   | Universal jack for FLL or Programmed types of data equipment<br>connected to a key system.   |
| RJ43M | Data: multiple tip and ring A/A1 tip and ring behind line circuit;<br>8 position keyed data jack.  | Multiple installation of FLL or P data equipment.  |
| RJ45M | Data: multiple bridged T/R; 8 position keyed data jack.  | Multiple installations of programmed types of data equipment.  |
| RJ45S | Data: bridged T/R; 8 position keyed data jack, programmed.   | Programmed data equipment.   |
| RJ46S | Data: Single Line bridged tip and ring. A/A1 tip and ring ahead of line circuit; 8 position keyed.   | Programmed data equipment connected to a key system where<br>the registered terminal equipment is not compatible with electrical<br>characteristics of tip and ring ahead line circuit.  |
| RJ46M | Same as RJ46S only in Multiple Mounting arrangements bridged tip and ring with or without A/A1.  | Programmed data equipment connected to a key system.   |
| RJ47M | Data same as RJ47S only in Multiple Mounting arrangements.   | Programmed data equipment connected to a key system.   |
| RJ47S | Data: Single Line bridged tip and ring. A/A1 tip and ring behind line circuit; 8 position keyed.   | Programmed data equipment connected to a key system where<br>the registered terminal equipment is not compatible with electrical<br>characteristics of tip and ring behind line circuit.   |
| RJ48C | 8 position digital services jack.  | Network connection for ISDN terminal equipment using 1.544 Mbps.   |
| RJ48M | 50 position miniature ribbon connector for digital services.   | Multiline (8 T & R, 8 T1 R1) connections for terminal equipment using 1.544 Mbps.  |
| RJ48S | 8 position keyed digital services jack.  | Network connection for local area data channels and/or subrate digital services.   |
| RJ48T | 50 position miniature ribbon connector.  | Multiline network connection for local area data channels<br>and/or subrate digital services.  |
| RJ48X | 8 position digital services jack with shorting bars.   | Network connection for ISDN terminal equipment using 1.544 Mpbs.   |
| RJM2X | Wall or rack mounting enclosure for use with multiple lines of data and voice blocks and adapters.   |  |
| RJ51X | Data: bridged T/R with A/A1 and Mode Indication; 50 position ribbon jack,<br>universal; T/R connected ahead of the line circuit.<br>Data: bridged T/R with A/A1 and Mode Indication; 50 position ribbon jack,          | Universal jack for fixed loop (FLL) or programmed (p) types of data<br>equipment requiring both Mode Indication function and A/A1 connections<br>to a key telephone system. This configuration will normally be used in<br>conjunction with RJ36X series configuration.<br>Universal jack for fixed loop (FLL) or programmed (P) types of data |
| RJ52X | programmed; T/R connected ahead of the line circuit.   | equipment requiring both Mode Indication function and A/A1 connections to a key telephone system. This configuration will normally be used in conjunction with RJ36X series configuration.   |
| RJ53X | Data: bridged T/R with A/A1 and Mode Indication; 50 position ribbon jack, programmed. T/R connected ahead of the line circuit.   | Programmed jack for programmed (P) types of data equipment requiring<br>both Mode Indication function and A/A1 connections to a key telephone<br>system. This configuration will normally be used in conjunction with RJ36X<br>series configuration.   |
| RJ54X | Data: bridged T/R and A/A1 and Mode Indication; 50 position ribbon jack,<br>programmed. T/R connected behind the line circuit.   | Programmed jack for programmed (P) types of data equipment requiring<br>both Mode Indication function and A/A1 connections to a key telephone<br>system. This configuration will normally be used in conjunction with RJ36X<br>series configuration.   |
| RJ71A | 8 postion jack.  |  |
| RJ71M | 50 position ribbon.  |  |
| RJA1X | Adapter between non-standard square-array 4 pin jack and standard 6 postion plug.  | Single line non-key telephone set or ancillary devices where a working 4 pin jack exists and the registered terminal equipment is equuipped with a miniature 6 position plug.  |
| RJA2X | Adapters between one standard 6 position jack and two standard 6 postion plugs ("cube tap" or "T" adapter).  | Single line non-key telephone set or ancillary device where a working miniature 6 position jack exists.  |
| RJA3X | Adapter between non-standard 12 pin jack and standard 6 postion plug.  | Single line non-key telephone set or ancillary devices where a working 12 pin jack exists and the registered terminal equipment is equuipped with a miniature 6 position plug.   |
| RJA4X | Adapter between non-standard rectangular-array 6 pin jack and standard 6 postion plug.   | Single line non-key telephone set or ancillary devices where a working<br>rectangular-array jack exists and the registered terminal equipment is<br>equipped with a miniature 6 postion plug.  |
| RJ1DC | Single line bridged 4-Wire tip/ring and T1/R1.   | Terminal equipment and systems requiring 4-wire exchange access.   |